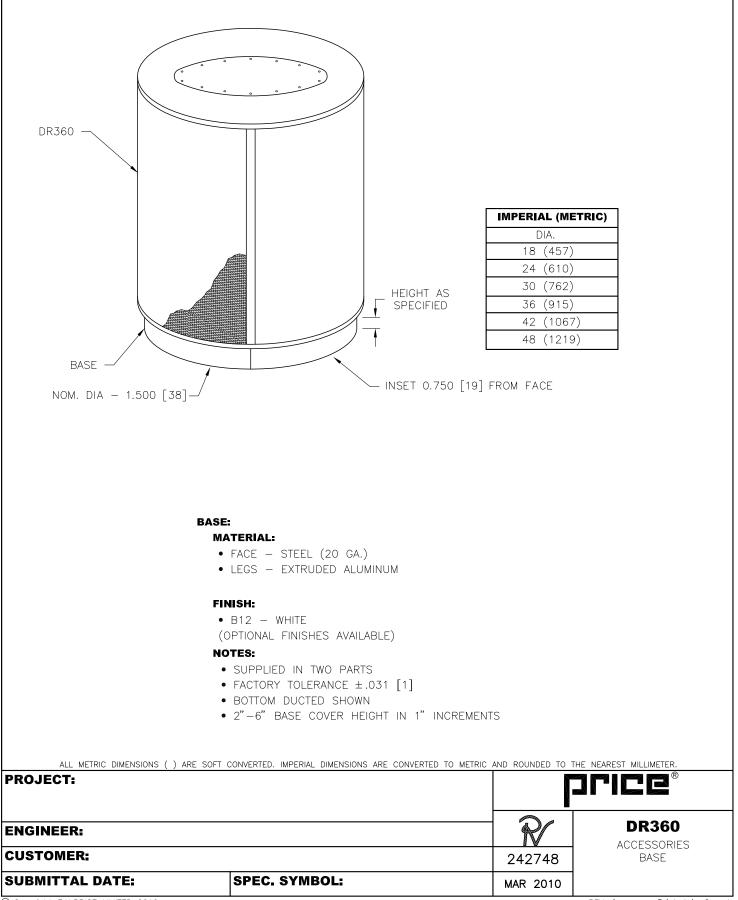
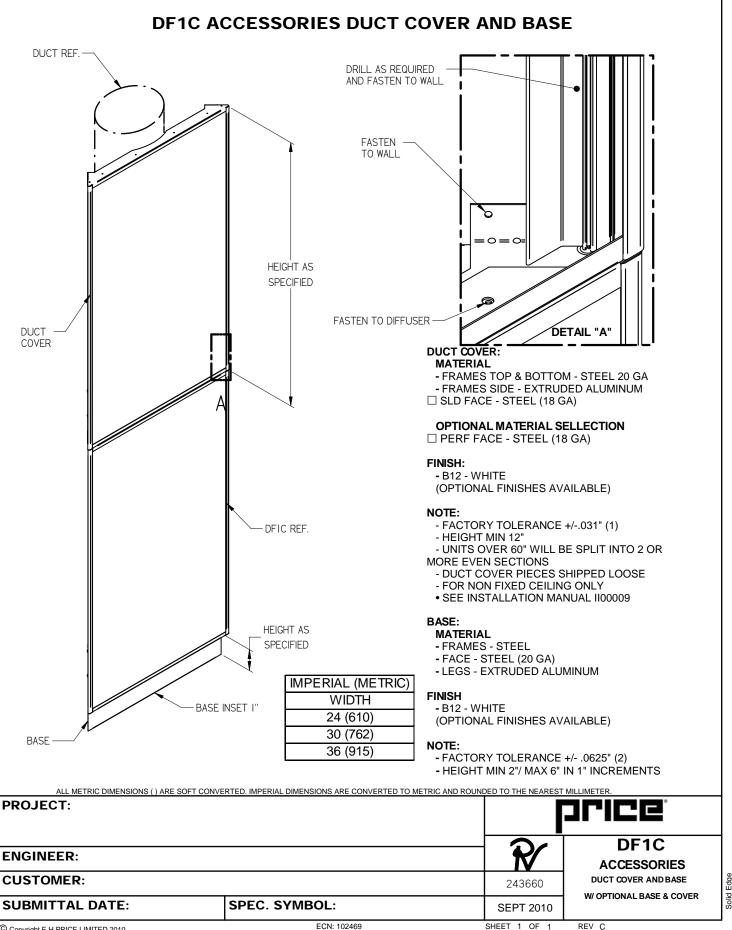


CUSIOMER:			241596	DUCT COV
SUBMITTAL DATE:	SPEC. SYMBOL:		APRIL 2011	
© Copyright E.H.PRICE LIMITED 2011	·	ECN# 081966		REV F

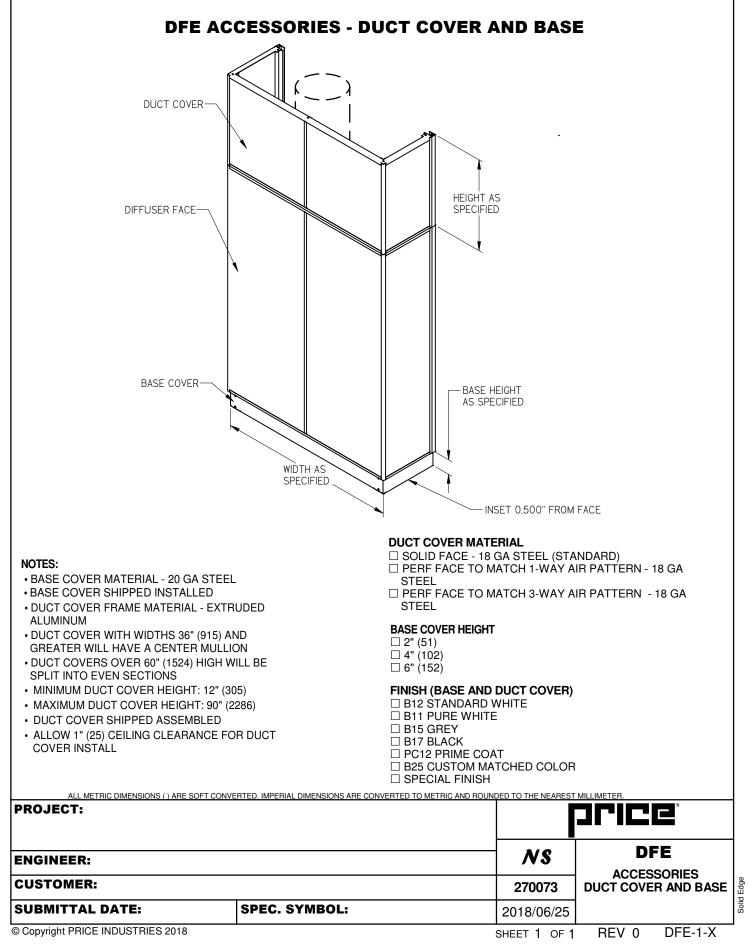


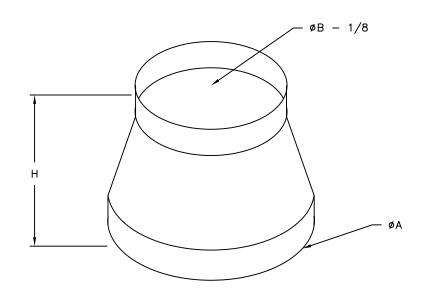












IMPERIAL (METRIC)				
A TO B (NOM DIA)	н			
14" - 8" [356 - 203]	5.250 [133]			
14" - 10" [356 - 254]	6.000 [152]			

MATERIAL

• SPUN ALUMINUM

FINISH

MILL

(OPTIONAL FINISHES AVAILABLE)

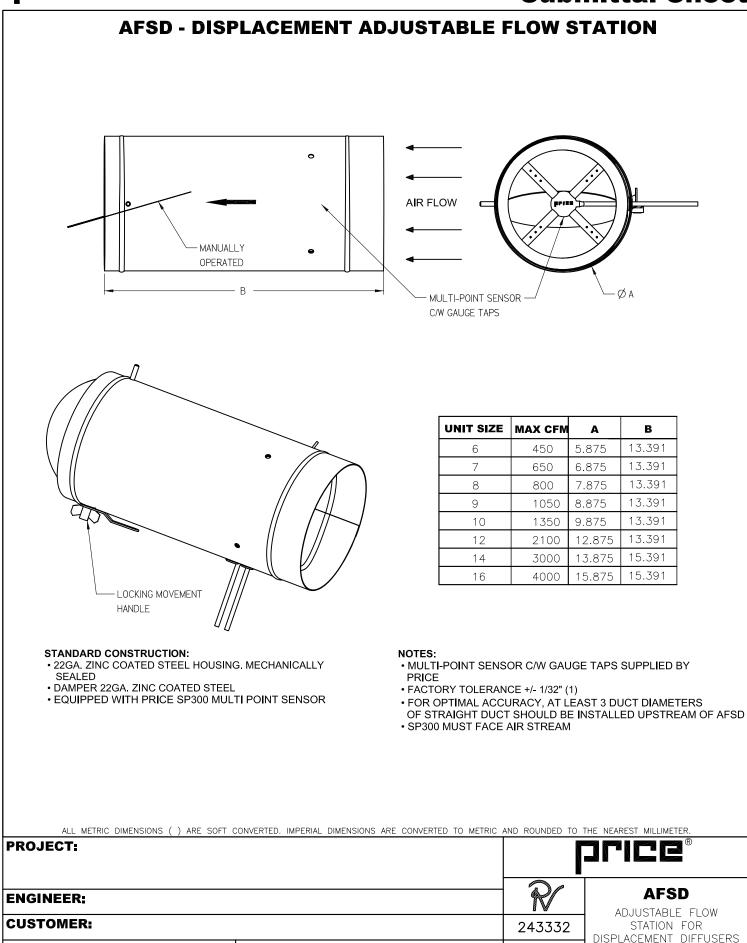
NOTE:

• FACTORY TOLERANCE ±.031"(1)

PROJECT:		JPICE [®]	
ENGINEER:	- JL	DISPLACEMENT ACCESSORIES	
CUSTOMER:	241599	EXPANSION COLLARS	
SUBMITTAL DATE: SPEC. SYMBOL:	MAY 2004		



Submittal Sheet



SPEC. SYMBOL:

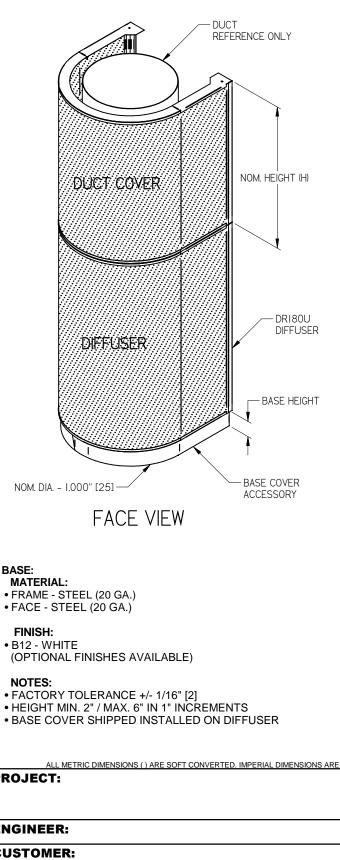
SUBMITTAL DATE:

Dec2008



Submittal Sheet

DR180UDC - DUCT COVER AND BASE ACCESSORIES



IMPERIAL (METRIC)	MAX. HEIGHT	
DIAMETER	PER SECTION	
18" (457)	60" (1524)	
24" (610)	60" (1524)	
30" (762)	60" (1524)	
36" (914)	48" (1219)	

DUCT COVER:

MATERIAL:

- TOP / BOTTOM CAP STEEL (20 GA.)
- FRAME EXTRUDED ALUMINUM (20 GA.)
- □ SOLID FACE STEEL (18 GA.) OPTIONAL MATERIAL SELECTION:
- □ PERF FACE STEEL (18 GA.)

FINISH:

• B12 - WHITE (OPTIONAL FINISHES AVAILABLE)

NOTES:

- FACTORY TOLERANCE +/- 1/16" [2]
- HEIGHT MIN. 12" IN 1" INCREMENTS
- SEE TABLE FOR MAX HEIGHT PER SECTION
- DUCT COVER SHIPPED ASSEMBLED
- ALLOW 1" CEILING CLEARANCE FOR DUCT COVER INSTALL

INSTALLATION:

• SEE DR180 INSTALLATION MANUAL II00019

ALL METRIC DIMENSIONS () ARE SOFT CONVERTED. IMPERIAL DIMENSIONS ARE CONVERTED TO METRIC AN PROJECT:		O METRIC AND ROUNDED TO THE NEAREST			
ENGINEER:		DR180UDC			
CUSTOMER:		266758	U-SHAPED DISPLACEMENT DIFFUSER		
SUBMITTAL DATE:	SPEC. SYMBOL:	2016-05-04	ACCESSORIES		
© Copyright PRICE INDUSTRIES 2016			REV 0		

SHEET 1 OF 1 KEV U